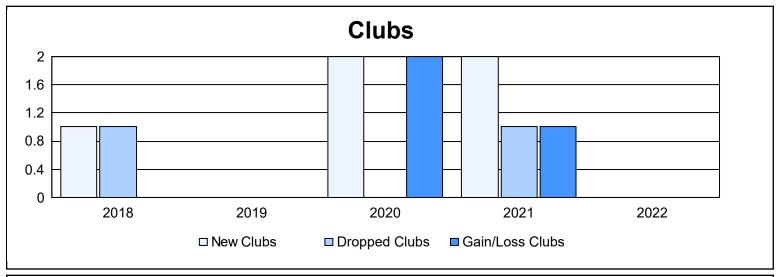
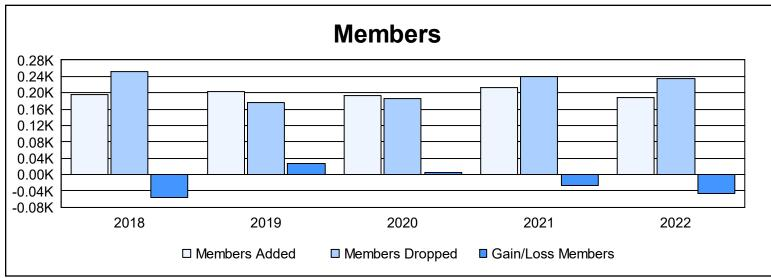
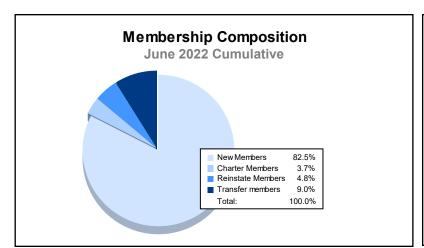
District 201N1 As of June 2022 Cumulative

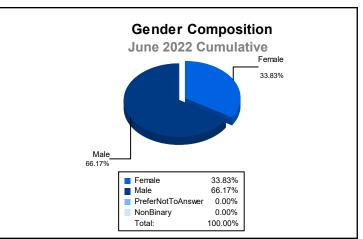
Year	New Clubs	Dropped Clubs	Gain/ Loss Clubs	New Members	Charter Members	Reinstate Members	Transfer Members	Total Member Added	Total Members Dropped	Gain/ Loss Members
2017-2018	1	1	0	145	25	6	19	195	251	-56
2018-2019	0	0	0	173	2	9	18	202	176	26
2019-2020	2	0	2	123	57	5	8	193	187	6
2020-2021	2	1	1	125	66	2	20	213	240	-27
2021-2022	0	0	0	156	7	9	17	189	235	-46
Average	1	0	1	144	31	6	16	198	218	-19





MBR0065 Page 1 of 2 8/10/2022 3:05:03PM





MBR0065 Page 2 of 2 8/10/2022 3:05:03PM